# A Multi Level Zone Based Congestion Control Mechanism for Multicast Routing in MANETS

A.Mallaiah<sup>1</sup>, P.Imrankhan<sup>2</sup>, Dr. G.N.Swamy<sup>3</sup>

<sup>1</sup>Associate Professor, Dept.of ECE, Gudlavalleru Engineering College, Gudlavalleru, A.P, INDIA

<sup>2</sup>M.Tech (DECS) student, Dept.of ECE, Gudlavalleru Engineering College, Gudlavalleru, A.P, INDIA

<sup>3</sup>Dr.G.N.Swamy, Professor, VR Siddardha Engineering College, Vijayawada, A.P, INDIA

Abstract--- In this paper A MLZBCC mechanism overcrowding discovery method is projected. The prepared model intends to allocate an energy efficient mechanism to compute the amount of blockage at casualty node with maximal accuracy. This congestion detection equipment is incorporated with a Two Step Multi degree area established Congestion Control Routing Protocol. The proposed model entails controlling of blockage in two steps with successful energy capable blocking detection and optimum utilization of resources. Packet loss in network routing is mainly due to link failure and blockage. A lot of the present congestion control options would not possess the capability to distinguish between packet loss because of link collapse and packet loss as a result of congestion. As a consequence these remedy objective towards activity against packet drop because of link failure which is an effort and may merchandise in loss of resources. The other perimeter in most of the accessible option is the use of power and resources to discover blockage state, measure of congestion and alarm the origin node about blocking in routing route. Here within this paper we suggest multiple apparatus model of congestion recognition an control apparatus that include energy-efficient congestion detection, Zone level Congestion Evaluation Algorithm [ZCEA] and Zone level Egress Regularization Algorithm [ZERA]. This document is reinforced by the investigational and simulation results demonstrate that better cost minimization, energyefficiency in congestion control and congestion detection is achievable by the proposed method.

*Keywords*—Ad-hoc networks, multiple-mechanism design, optimization, random access, wireless networks.

### I. Introduction

The normal TCP jamming control largely designed for web is really not an pertinence for MANETs because MANETs are proven to influence protocol and protocol heaps of control systems and also the MANETs are environmentally irreconcilable with standard TCP .The package saving delays and losses in MANETs are mostly as a result of their node mobility combined with fundamentally unforeseen medium which really is actually a direct consequence of the usual wireless multiple hop channel can't be construe as congestion losses .The primary identity of a wireless multiple hop route is that within interfering range of one node just a single data is transmitted. In Magnet's sites in a complete place are overloaded due to common where as net blockage is single router. A note valuable point is the fact that in a MANET the nodes are not overcrowded.

It's tough to locate the source of blockage in a multi-hop network because one consumer has the ability to generate a congestion causing relatively lower bandwidth of mobile ad-hoc networks. The wifi networks are somewhat more prone to congestion problems compared with the conventional wire line system. Consequently a wellbalanced congestion control system is to be employed compulsorily for the stability and outstanding performance of the wireless network. The non-homogeneous feature of the program protocols in the multihop wifi networks, one and unified solution for the congestion related problems can't be found. Instead an appropriate congestion control based upon the attributes and functions of the related network can be designed. As a result, these proposition majorly kind a subset of remedies for the determined problems rather than a complete, promptly employed protocol. They present like a parent for program-tailored protocol stacks. Exceptionally, some of the protocol properties serve broad variety of applications.

The recent years have witness a much more concentrate in the congestion control methods directed to the modeling, analysis, algorithm development of closed loop control techniques (e.g. TCP) making them considerate for adaption to the cellular hoc systems. Under the provision of constraints of routing route and bandwidth calculations possessing the capacity to unify and support operation have been evolved. Another important constraint to be painstaking in a wireless hoc community is due to the MLZBCC [Multi Stage Zone Based Congestion Control) mechanism. Bulks of wireless MLZBCC possess a moment constraint letting an individual user to obtain a physical channel at a specified time.

As to the parts within the document are organized to offer the following details. The section2 explores the most reported works within the region of text, section3 provides a depth discussion of the projected protocol and section 4 depends on the simulator and their results to become consummate by conclusion and recommendations.

### II. RELATED WORK

Hierarchical centric playing control solution is found in [1]. Analytics based alternative for congestion aware routing was offered in [4], [2] introduced metrics to evaluate data rate, MLZBCC foil and buffer delay, which helps to distinguish and offer the obstructing contention region in network. HongqiangZhai [3] in the offing a remedy by arguing that congestion and severe medium discourse is interrelated. Yung Yi [4] suggested a jump level obstruction control model. Tom Goff, Nael [5] mentioned a set of calculations that initiates different path use once the feature

of the path being used becomes suspect. Xuyang [6] present a multiple-mechanism hop-by-hop congestion control scheme planned to enhance TCP performance in multi-hop wireless networks. The impact is presented by dzmitry et al [7] preventing on transport device that decreases the operation. Duc [8] proposed that existing designs for routing aren't flexible to blockage.

The existent models aim at determine congestion losses in routing route. The package loss creates a link failure. Making attempts to control the packet losses that cause link failure are in successful. Yet another exclusive approach is regularizing the outlet at all nodes participating in routing. In most cases of control the congestion at hop level [15]. Henceforth egress regularization at every node of the system necessitates operation of pricey riches. Here in this paper we argue it is a very important to recognize the reason for packet loss. Hence we may prevent the blockage control method via egress regularization below the position of link failure. As well as we continue the spat that jump stage blocking control alone isn't plenty if the hop levels are unable to stabilize themselves. The weight to handle the blocking by using the same resources can be done as in springtime level egress regularization models. Within this case in our prior work we proposed a Two Step numerous Mechanisms preventing Control Routing Protocol [18]. Here we suggest a new energy-efficient multiple device based preventing control routing method that contains Congestion recognition and congestion control models. mechanism Design with Control functionality in Multi hop Wireless Networks for efficient blocking Control.

### A. Energy Resourceful Congestion Detection Mechanism

The objective of the proposed congestion detection device is always to capture amount of congestion at exchange hop degree node with maximal accuracy. In model, the detection mechanism is decoupled from various other activities of the MLZBCC mechanism including link consistency analysis and stream size analysis. The acknowledgement model expanded to discover the congestion at traffic level, which is based on the measure of congestion quantity at relay hop level node.

### B. Measuring degree of blockage at Relay hop level node

Unlike conventional networks, nodes in the ad hoc network display a high level of heterogeneity with regard to both equipment and software configurations. Barrier capability and the heterogeneity of the exchange hop nodes can represent as diverse radio range, maximum retransmission counts. Hence the degree of stream loading, packet drop rate, and degree of buffer ingestion at relay jump degree node is minimum mix to obtain the level of congestion. The usage of these three purposeful beliefs supports to decouple the congestion measure process from other MLZBCC mechanism behavior.

The level of package drop rate, channel weight and amount of stream operation together provide a range to envisage the blocking due to improper ratio between retransmission and collision count. When retransmissions when compared with collision rate are significantly low then egress delay of relay hop node will increase proportionally, which leads to congestion and mirrored as congestion on account of buffer overflow.

### C. Measuring degree of congestion at path level traffic

The degree of congestion at each relay hop together helps to identify the degree of congestion at path level traffic from supply to goal node. Each exchange hop amount node receives the degree of obstruction from its threshold designer. Since the destination node that will be last node of the course-plotting path isn't egress the status. Thus the destination node sounds to assess the amount of congestion at path stage traffic. Ergo to save the vitality, the congestion upgrade technique thinks two conditional actions, which follows:

- 1. Degree of blocking  $d_c(h_i)$  at relay hop level node  $h_i$  will be send to its successor  $h_{i+1}$  if the ' $d_c(h_i)$ ' is superior to the node level blockage threshold  $d_c(\tau)$ . Hence the energy conserve due to conditional transmission.
- 2. If degree of overcrowding at path level traffic  $d_c(rp)$  that established by node  $h_i$  from its doorway initiator  $h_{i-1}$  is slighter than  $d_c(h_i)$  then it update the  $d_c(rp)$  else it remains same, hence energy protect due to prevention of  $d_c(rp)$  update.

# III. MULTIPLE MECHANISM CONGESTION CONTROL MODEL

The packet reducing often occurs in Manets. The reasons for this package reducing are as below

- Transmission Link failure.
- Inferred Transmission due to weigh down Ingress that leads Ingress getting power to low. This also can claim as packet reducing due to blocking at routing.

The congestion control can be evaluate in two stages by revolving over of the zonal head with the network partitioned into Cells as follows

- The Status of blocking at intra Cell level
- The status of jamming at inter Cell level

This helps in minimization of source level egress instruction cost and balances the power utilization.

TABLE1 NOTATIONS USED IN PROPOSED MODEL

Zone	A geographical area, which is the part of preferred mobile ad hoc network	
ZCEA	Zone level congestion Evaluation Algorithm	
ZERA	Zone level Egress Regularization Algorithm	
ERA	Egress Regularization Algorithm	
DPG	Distance Power Gradient	
EIL	Ingress inferred Loss	
LFL	Link Failure Loss	
IRS	Ingress receiving strength	
$IRS_p$	Present Ingress receiving strength	

Zone	A geographical area, which is the part of preferred mobile ad hoc network	
$IRS_e$	Expected Ingress Receiving Strength	
RP	Routing Path	
$dt_n$	Delay time at node $n$	
N	Number of nodes in entire network	
$Zn_i$	Number of nodes in a Cell $\it i$	
$zh_i$	Cell head of the $oldsymbol{i}^{th}$ Cell	
$zh'_i$	Reserved Cell head of the $i^{th}$ Cell	
$Z_c$	Current Cell in the hierarchy	
$Z_p$	Preceding Cell to the current Cell $Z_c$ in hierarchy	
$Z_f$	Fallowing Cell to the current Cell $ Z_c $ in hierarchy	
$Z_{i}$	$i^{th}$ Cell in the routing path	
$n_z$	Cell of the node $n$	
$\zeta_{z}$	Cell level Transmission Load Threshold	
$\zeta_n$	Node level Transmission Load Threshold	
ζT	Predefined threshold that represents interval between two transmissions at one hop level	
$\zeta_t$	Actual interval between last two transmissions	
Set	Elapsed time since last transmission at one hop level	
$IRS_{\zeta T}$	Average Ingress receiving strength threshold observed for predefined interval $\zeta_T$	
ð	Average slopping threshold of the receiving strength	
IRS <sub>ce</sub>	Expected Ingress receiving strength threshold at current interval	
IRS <sub>r</sub>	Ingress receiving strength ratio	
$IRS_{cr}$	Current ingress receiving strength ratio	
$BT_n$	Buffering time at node n	
$zdil_i$	Cell level degree of ingress load, here $\dot{i}$ is a Cell id.	
$ndil_k$	Node level degree of ingress load, here $k$ is the node id of Cell $i$	

A. Network and Node activities under projected protocol The network is to be crack into Cell For each Cell i where i=1...|Z|; (|Z| is total number of Cells)

Select Cell-head for each Cell i

Find spread load threshold  $\zeta_n$  for each Cell i

By using  $\zeta_n$  of each Cell extend load threshold for entire network can be measured.

### B. Splitting the network in to Cells

We elect to the strategy described by Mohammad M. Qabajeh [8]. With all the understanding of the nodes the region is broken into equivalent partitions. Hexagon is mostly chased for the form for the reason that it covers a surface as well as offers the development of communication with more neighbors because they have near round shape of

the transmitter. The availability of small, economical low power GPS receiver makes it possible to implement position-based in MANETs. The communication range of node is the side of hexagon along with denote as L. As the nodes ought to have the ability to correspond with one another the R and L are related as L=R/2.

Each Cell has a Cell characteristics (zid), Cell Header (zh) and Cell Leader Backup (zh). The zh node maintains in succession about all the nodes in a Cell with their location and IDs. Also, maintain in sequence about the zh of the neighboring Cells as shown in the figure 1. The CLB node keeps a copy of the information stored at the zh so that it is not lost when the zh node is off or moving the Cell. By knowing the coordinates of a node position, nodes can achieve our self-mapping algorithm of their physical locations onto the current Cell and estimate it's zid easily. Figure 1.shows the general overview of the network architecture.

### 1) Selecting Cell-Heads

A Cell-Head selection happen under the pressure of the Subsequent metrics:

- Node positions: A node with a location *p* that is close to the centre is more likely to act as a Cell head.
- Optimum energy available: a node with higher energy e most likely acts as a Cell head.
- Computational ability: the node with high computational ability c is more potential to act as a Cell Head.
- Low mobility: the mobility *m* of a node is inversely comparative to its selection as a Cell head.

Each node of the Cell broadcasts its (p,e,c,m). The node that recognized itself as most optimal in (p,e,c,m) metrics, broadcast itself as Cell head zh. The next finest node in sequence claims itself as reserve Cell head zh.

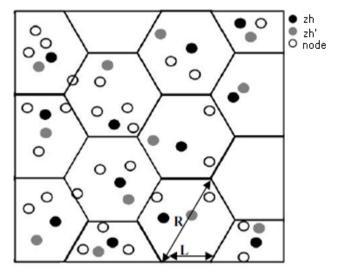


Fig 1: General overview of the Cell partitions in network

# 2) Information sharing at intra Cell level [Between Node and Cell head]

Each node n that is a subset to Cell Z verifies the Ingress load and distributes degree of ingress load  $dil_n$  with Cell head. Once  $ndil_k$  received from each node k of the Cell i, the Cell head zh calculates the degree of ingress load at Cell level  $zdil_i$ .

$$zdil_{z_{i}} = \frac{\sum_{i=1}^{zn_{i}} ndil_{k}}{zn_{i}}$$

### C. Zone level Congestion Evaluation Algorithm (ZCEA)

Zone level Congestion Evaluation Algorithm abbreviated as ZCEA is accessible in this section. ZCEA is an optimal algorithm that helps in locates the packet dropping under congestion. This assessment occurs under MLZBCC mechanism and then alerts network mechanism.

At an event of ingress receiving by node i:

Updating Ingress receiving strength:

$$if(\zeta_t < \zeta_T)do$$

$$I(IRS_{CT} - IRS_{CT})$$

$$\delta' := \frac{1}{2} \left( \frac{IRS_{CT} - IRS_{\zeta_T}}{\zeta_t} \right) + \frac{1}{2} (\delta')$$

$$IRS_{\zeta T} := IRS_{cr} \left( \frac{\zeta_t}{\zeta_T} \right) + IRS_{\zeta T} \left( \frac{\zeta_T - \zeta_t}{\zeta_T} \right)$$

endif

 $if((\zeta_t) \neg < (\zeta_T))do$ 

$$\delta' := \frac{IRS_{Cr} - IRS_{\zeta_T}}{\zeta_t}$$

$$IRS_{\zeta_T} := IRS_{cr}$$

endit

Detecting packet drop at MLZBCC mechanism level

$$IRS_{ce} = IRS_{\zeta_T} + \delta'\zeta_{et}$$

 $if(IRS_{ce} < IRS_r)do$ 

macAlert:link-failure

else

MacAlert:congestion

endif

Fig2: ZCEA for determining congestion caused packet dropping

### D. Zone level Egress Regularization Algorithm (ZERA)

This event occurs if MLZBCC-mechanism alert point out the congestion situation. Once the routing protocol [13] gets an alert from the MLZBCC mechanism a propos the blocking at a node i, it alerts the beneficiary citizen node

which is the source node s for conflict node i. Hence s evaluates it's  $dil_s$  by evaluate with zdil of  $Z_c$  (Cell of the node s). If  $dil_s$  is more in magnitude than  $zdil_{z_c}$  the variation among  $dil_s$  and  $zdil_{s_z}$  should be either greater or equal to the egress threshold  $\varepsilon$  then node s regularizes the egress load by influence its buffer time  $BT_s$  such that  $ndil_s \geq zdil_{s_z} + \varepsilon_{s_z}$ .

Here  $\varepsilon$  can be considered with following equation

$$\varepsilon_{j} = \frac{\sum_{k=1}^{2n_{j}} z dil_{j} - dil_{k}}{zn_{j}}$$

In case that the node s not able to normalize its egress so that disagreement node i terminates blocking then it alerts the  $zh_{s_c}$  (Cell-head of the  $Z_c$ ,  $s \in Z_c$ ). Subsequent that event  $zh_z$  alerts all the nodes in the network building the all nodes in the upstream of source node to way out load using the above stated slant. Then all nodes inform their ndil and send to Cell-head  $zh_{z_c}$  , then Cell-head  $zh_{z_c}$ compute zdil and confirms integrity of the zdil by evaluation with dil .  $zdil_{Z} \ge dil + \overline{\varepsilon}$  Concludes that congestion at contention node maintained by egress regularization at current Cell level. If  $zdil_z < dil + \overline{\varepsilon}$ then CEA will be started at  $Z_p$ , which is adjacent upstream Cell to  $Z_c$  in contagious. In this process Cell head of the  $Z_c$  firstly alerts the Cell head of the counterpart  $Z_p$  then  $zh_{z_p}$  alerts all nodes that belongs to  $Z_p$ , of the route path. The above method of egress regularization at Cell level can be referred as ZERA (Zone level Egress Regularization Algorithm). Hence the nodes belong to  $Z_n$  normalize their egress load by utilize ZERA and alert Cell-head about their efficient degree of ingress load ndil . Then  $zh_{z_n}$  measures  $zdil_{z_n}$ verifies consequence the of  $zdil_{Z_n} \ge dil + \overline{\varepsilon}$  . True indicates the elimination or minimization of congestion at the Cell due to the egress regularization at Cell  $Z_p$ , if false then Cell head of the  $Z_p$ performs the action of alert all other Cell heads using a broadcasting[12] apparatus about the congestion at adjacent Cell in downstream of the heridetary. Hence all Cells in the upstream side of the  $Z_p$  apply ZERA and the Cells in downstream side of the  $Z_n$  fill in there zdil. Then all Cells broadcast zdil to resource Cell. Hence the source Cell revaluates the dil .Basing on the dil source node normalize its egress load.

### Notations used in Algorithm:

i: Node that had been effected by emptiness

s: source node of the i.

 $Z_c$  : current Cell where  $i,s\in Z_c$ 

 $Z_p$ : Immediate Cell to  $Z_c$  in upstream side of the pecking order.

 $\left\{n_{u1},n_{u2},...,n_{uk}
ight\}_{Z_a}$  : All upstream nodes to  $\, {\it S} \,$  .

 $\{n_{d1}, n_{d2}, ..., n_{dk}\}_{Z_{-}}$  : All downstream nodes to S .

 $\{Z_{\scriptscriptstyle S}, Z_{\scriptscriptstyle u1}, Z_{\scriptscriptstyle u2}, ..., Z_{\scriptscriptstyle uk}\}$  : Set of upstream Cells to  $Z_{\scriptscriptstyle p}$  in

routing path, here  $Z_{\it S}$  is a Cell that contains source node of the routing path

$$\{Z_{d1}, Z_{d2}, ..., Z_{dm}, ..., Z_T\}$$
 : Set of downstream Cells to  $Z_p$ 

in routing path, here  $Z_T$  is a Cell that contain target node of the routing path

 ${\mathcal E}$  : Cell level egress threshold

 $\overline{\mathcal{E}}$ : Network level Egress threshold

Algorithm:

MLZBCC mechanism alerts about the blocking at node of Cell  $Z_c$  to routing protocol, hence the following steps perform in sequence

$$\varepsilon_{Z_c} = \frac{\sum\limits_{\sum}^{z_{n_{Z_c}}} z_{dil_{Z_c}} - dil_k}{\sum\limits_{z_{n_{Z_c}}}}$$

complete following at node S

If 
$$ndil_s > zdil_{Z_c}$$
 and  $ndil_s - zdil_{Z_c} \ge \mathcal{E}_{Z_c}$  begin 
$$BT_s = BT_s + bt$$

Note: Value of buffer threshold bt should be certain such that  $dil_s \ge z dil_{Z_C} + \varepsilon_{Z_C}$ 

Return.

Endif

S Sends alert to  $zh_{Z_a}$  about conflict node i.

 $zh_{z}$  alerts all nodes that belongs to Cell  $Z_{c}$ 

 $\left\{n_{u1},n_{u2},...,n_{uk}
ight\}_{Z_c}$  updates their ndil by apply ZERA recursively and alerts  $zh_z$ 

 $\{n_{d1},n_{d2},...,n_{dk}\}_{Z_c}$  measures their ndil and alerts  $zh_{Z_c}$   $zh_Z$ . Measures zdil as fallows

$$zdil_{z_{C}} = \frac{\sum\limits_{\sum}^{zn} ndil_{k}}{\sum} rn_{Z_{C}}$$

If  $zdil_{Z_c} > dil$  and  $(zdil_{Z_c} - dil) \geq \overline{\mathcal{E}}$  begin

Alert: blocking at contention node handle at current Cell

 $Z_c$  level.

Return.

Endif

 $zh_{Z_0}$  Alerts  $zh_{Z_0}$ 

 $zh_{\!\scriptscriptstyle Zp}$  Alerts all nodes that belong to Cell  $Z_p$ 

For each node  $n \in \mathbb{Z}_n$  begin

$$\text{If} \ \ ndil_n > zdil_{Z_p} \ \ \text{and} \ \ ndil_n - zdil_{Z_p} \geq \mathcal{E}_{Z_p}$$
 begin

$$BT_n = BT_n + bt$$

Note: Value of barrier threshold  $\it bt$  should be

decided such that  $dil_n \ge z dil_{Z_C} + \varepsilon_{Z_C}$ 

Endif

Find  $dil_n$  and send  $dil_n$  to  $zh_{Z_n}$ 

End-of-for each

 $zh_{Z_n}$  measures  $zdil_{Z_n}$ 

if 
$$zdil_{Z_p}>dil$$
 and  $(zdil_{Z_p}-dil)\geq\overline{\mathcal{E}}$  begin

Alert: Egress regularization at  $\boldsymbol{Z}_p$  leads to overcome congestion situation at contention Cell.

Return:

Endif

 ${\it Zh}_{{\it Z}_p}$  Alerts all Cell heads in network regarding congestion contention Cell.

For each Cell z in  $\{Z_{\scriptscriptstyle S}, Z_{\scriptscriptstyle u1}, Z_{\scriptscriptstyle u2}, ..., Z_{\scriptscriptstyle uk}\}$  begin

 $zh_z$  Alerts all nodes that belongs to Cell z

For each node  $n \in \mathcal{Z}$  begin

If 
$$ndil_n > zdil_z$$
 and  $ndil_n - zdil_z \ge \varepsilon_z$  begin  $BT_n = BT_n + bt$ 

Note: Value of barrier threshold bt should be understood such that

 $dil_n \ge z dil_z + \varepsilon_z$ 

Endif

Find dil, and send dil, to zh,

End-of-foreach

 $zh_{z}$  Measures  $zdil_{z}$  and broadcast towards source Cell. End-of-foreach

For each Cell ~z in  $\{Z_{d1},Z_{d2},...,Z_{dm},...,Z_{T}\}$  begin

For each node n belong to Cell z begin

determine  $ndil_n$  and sends to  $zh_z$ 

End-of-foreach

 $zh_{\tau}$  measures  $zdil_{\tau}$  as

$$zdil_{z} = \frac{\sum_{k=1}^{zn_{z}} ndil_{k}}{zn_{z}}$$

 $zh_z$  Sends  $zdil_z$  to source Cell via propagation [12]

End-of-foreach

 $Z_{\rm S}$  Measures dil as

$$dil = \frac{|Z|}{\sum_{|Z|} z dil_i}$$

Hence source node S of Cell Z<sub>S</sub>, which is source node of the routing path standardize it's egress load to direction-finding path.

Fig 3: Zone level Egress Regularization Algorithm

### IV. SIMULATIONS AND RESULTS DISCUSSION

In this section we discuss the outcome acquired from simulation conducted using "Madhoc Simulator" [16] in this section. We estimate concert using madhoc with the following considerations:

TABLE 2
Parameter used in Madhoc [16] for performance analysis

No of Hops:	225
Approximate Hop	300 meters
distance	
Approximate total	1000X1000 meters
network	
fairly accurate zone	100X100 meters
Radius	
Physical channel	2mbps
bandwidth	
MLZBCC Mechanism	802.11 DCF with option of
MLZBCC Mechanism	802.11 DCF with option of handshaking prior to data
MLZBCC Mechanism	•
MLZBCC Mechanism  Physical mechanism	handshaking prior to data
	handshaking prior to data transferring
Physical mechanism	handshaking prior to data transferring
Physical mechanism illustration	handshaking prior to data transferring 802:11B
Physical mechanism illustration	handshaking prior to data transferring  802:11B  Egress regularization cost and end-

The replications are conducted on three routes opposed by the no of hops and length.

- 1. Short length path: A route with 15 hops
- 2. middling length: A route with 40 hops
- 3. Max Length: A route with 81 hops

Exactly the same load is given to all the paths having a regular interval of 10 sec. The fig 5 indicates the improvement of CDC-CPF over congestion control protocol [15] in impediment control cost. A. The congestion detection cost examination between CDC-CPF and congestion control protocol [15] is explored in the energy good organization that is elevated by fig 6 realized under CDC-CPF.

The method of capacity of congestion get a handle on and congestion diagnosis charge is as follows:

Based on the reference ease of use, bandwidth and power, for specific operation a threshold value between 0 and 1 assigned. In the system of congestion detection and get a grip on the total cost is determined by summing the cost limit of every event. In fig 5 the judgment between obstructions expenses seen for CDC-CPF and blocking and rivalry get a handle on type [15] are shown.

$$\cos t_{ch} = \sum_{e=1}^{E} ct_{e}$$

Here  $\cos t_{ch}$  is the price of a blockage controlling activity ch, E is total amount of events included.  $ct_e$  Is the threshold cost of an event e.

The example events are:

- 1." alert to source node from MLZBCC mechanism"
- 2. "Alert from node to Cell head", "propagation by Cell head to other Cell heads"
- 3. "Ingress judgment and egress regularization".
- 4. Alert about  $d_c(h_i)$
- 5. Bring up to date  $d_c(rp)$

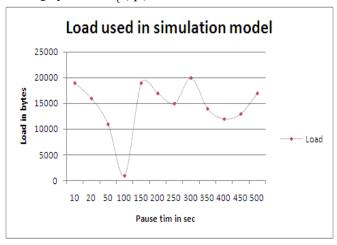


Fig 4: Load in bytes drive by source node of the routing path [In regular interval of 10 sec]

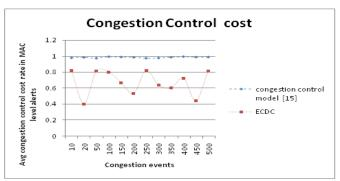


Fig 5: Congestion Control cost comparison chart

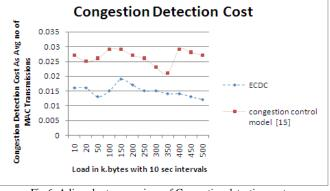


Fig 6: A line chart comparison of Congestion detection cost

### V. CONCLUSION

This manuscript discussed about suggested "A Multi Level Zone Based Congestion Control Mechanism for Multicast Routing in MANETS" suggests source level Egress regularization cost can be minimized and energy utilization for congestion status alerts can also be balanced

#### REFERENCES

- Michael Gerharz, Christian de Waal, and Matthias Frank, "A Practical View on Quality-of-Service Support in Wireless Ad Hoc Networks", BMBF
- [2] Xiaoqin Chen, Haley M. Jones, A. D. S. Jayalath, "Congestion-Aware Routing Protocol for Mobile Ad Hoc Networks", IEEE, 2007
- [3] HongqiangZhai, Xiang Chen, and Yuguang Fang, "Improving Transport Mechanism Performance in Multihop Ad Hoc Networks by Exploiting MLZBCC Mechanism Information", IEEE, 2007
- [4] Yung Yi, and Sanjay Shakkottai, "Hop-by-Hop Congestion Control Over a Wireless Multi-Hop Network", IEEE, 2007
- [5] Tom Goff, Nael B. Abu-Ghazaleh, Dhananjay S. Phatak and RidvanKahvecioglu, "Preemptive Routing in Ad Hoc Networks", ACM, 2001
- [6] Xuyang Wang and Dmitri Perkins, "Multiple-mechanism Hopbyhop Congestion Control in Mobile Ad Hoc Networks", IEEE, 2008.
- [7] DzmitryKliazovich, FabrizioGranelli, "Multiple-mechanism Congestion Control in Ad hoc Wireless Networks," Elsevier, 2005
- [8] Duc A. Tran and Harish Raghavendra, "Congestion Adaptive Routing in Mobile Ad Hoc Networks", 2006
- [9] Nishant Gupta, Samir R. Das. Energy-Aware On-Demand Routing for Mobile Ad Hoc Networks, OPNET Technologies, Inc. 7255 Woodmont Avenue Bethesda, MD 20814 U.S.A., Computer Science Department SUNY at Stony Brook Stony Brook, NY 11794-4400 U.S.A.
- [10] Laura, Energy Consumption Model for performance analysis of routing protocols in MANET, Journal of mobile networks and application 2000.
- [11] LIXin MIAO Jian –song, A new traffic allocation algorithm in AD hoc networks, "The Journal of ChinaUniversity of Post and Telecommunication", Volume 13. Issue3. September 2006.
- [12] Chun-Yuan Chiu; Wu, E.H.-K.; Gen-Huey Chen; "A Reliable and Efficient MLZBCC Mechanism Broadcast Protocol for Mobile Ad Hoc Networks," Vehicular Technology, IEEE Transactions on, vol.56, no.4, pp.2296-2305, July 2007
- [13] Giovanidis, A.Stanczak, S.Fraunhofer Inst. for Telecommun, Heinrich Hertz Inst., Berlin, Germany This paper appears in: 7th International Symposium on Modeling and Optimization in Mobile, Ad Hoc, and Wireless Networks, 2009. WiOPT 2009
- [14] Outay, F.; Vèque, V.; Bouallègue, R.; Inst. of Fundamental Electron., Univ. Paris-Sud 11, Orsay, France This paper appears in: 2010 IEEE 29th International Performance Computing and Communications Conference (IPCCC)
- [15] Yingqun Yu; Giannakis, G.B.; , "Multiple-mechanism congestion and contention control for wireless ad hoc networks," Wireless Communications, IEEE Transactions on , vol.7, no.1, pp.37-42, Jan. 2008
- [16] http://www-lih.univ-lehavre.fr/~hogie/madhoc/
- [17] Prof.K.Srinivas and Prof.A.A.Chari. Article: MultipleMechanism Congestion Control in MANETs and Current State of Art. International Journal of Computer Applications 29(6):28-35, September 2011. Published by Foundation of Computer Science, New York, US.

#### AUTHORS:



A.Mallaiah received the M.E degree in Electronic Instrumentation from Andhra University, Visakhapatnam in 2004, B.Tech degree in Electronics and communication Engineering from R.V.R & J.C College of Engineering, Guntur in 2002. He is Associate Professor, Department of Electronics and Communication Engineering at Gudlavalleru Engineering College, Gudlavalleru. He has a total teaching experience (UG and PG) of 10 years. He has guided and co-guided 6 P.G students. He is presently doing Ph.D from JNTU Ananthapur. His research areas include Embedded Systems, Molecular Electronics, Digital Signal Processing and Digital Image Processing.



P.Imran Khan is pursuing his M.Tech degree in Digital Electronics & Communication Systems from Gudlavalleru Engineering College, Gudlavalleru, B.Tech from Electronics & Communication Engineering from Nimra College of Engineering and Technology, Vijayawada in 2011. His research interest includes mobile adhoc networks and Embedded Systems.



Dr.G.N.Swamy obtained his Bachelor's degree from Acharya Nagarjuna University, Master's degree from BHU &Ph.D from Andhra University. Areas of interest are Digital signal processing, Digital Image Processing, Electronic Circuits and Microwave Engineering He a having experience of 22 years in the field of teaching. He published 35techinical papers in national and international journals and conferences. He reviewed number of papers for international journal and international conferences. He is a Fellow of IETE and IE. Presently working as Professor& HOD of E&I Dept., in V.R Siddhartha Engineering College, Vijayawada, India.